



Report on 1-hour TSP monitoring at NCWBR_AMS-1 - Shun Lee Fire Station

Action Level ($\mu\text{g}/\text{m}^3$) - 284.4
Limit Level ($\mu\text{g}/\text{m}^3$) - 500.0

Date	Weather Condition	Time	Mass Concentration ($\mu\text{g}/\text{m}^3$)
02-Jan-21	Fine	8:44	42.3
02-Jan-21	Fine	9:45	35.8
02-Jan-21	Fine	10:46	39.0
08-Jan-21	Fine	8:11	53.2
08-Jan-21	Fine	9:12	49.8
08-Jan-21	Fine	10:13	53.6
14-Jan-21	Fine	8:45	81.9
14-Jan-21	Fine	9:46	70.5
14-Jan-21	Fine	10:47	68.1
20-Jan-21	Fine	08:10	36.8
20-Jan-21	Fine	09:11	34.7
20-Jan-21	Fine	10:12	32.0
26-Jan-21	Fine	08:39	61.2
26-Jan-21	Fine	09:40	56.1
26-Jan-21	Fine	10:41	55.4



Report on 1-hour TSP monitoring at NCWBR_AMS-2 - Shun Lee Estate Lee Hang House

Action Level ($\mu\text{g}/\text{m}^3$) - 282.4
Limit Level ($\mu\text{g}/\text{m}^3$) - 500.0

Date	Weather Condition	Time	Mass Concentration ($\mu\text{g}/\text{m}^3$)
02-Jan-21	Fine	9:00	15.0
02-Jan-21	Fine	10:00	14.0
02-Jan-21	Fine	11:00	13.0
08-Jan-21	Fine	10:00	78.0
08-Jan-21	Fine	11:00	84.0
08-Jan-21	Fine	13:00	75.0
14-Jan-21	Fine	9:00	82.0
14-Jan-21	Fine	10:00	74.0
14-Jan-21	Fine	11:00	62.0
20-Jan-21	Fine	08:55	81.1
20-Jan-21	Fine	09:56	71.0
20-Jan-21	Fine	10:57	71.3
26-Jan-21	Fine	09:15	104.7
26-Jan-21	Fine	10:16	95.4
26-Jan-21	Fine	13:00	95.8



Report on 1-hour TSP monitoring at NCWBR_AMS-3 - Shun Lee Disciplined Services
Quarters (Block 6)
Action Level ($\mu\text{g}/\text{m}^3$) - 287.9
Limit Level ($\mu\text{g}/\text{m}^3$) - 500.0

Date	Weather Condition	Time	Mass Concentration ($\mu\text{g}/\text{m}^3$)
02-Jan-21	Fine	9:00	33.0
02-Jan-21	Fine	10:00	34.0
02-Jan-21	Fine	11:00	32.0
08-Jan-21	Fine	9:30	44.5
08-Jan-21	Fine	10:31	44.9
08-Jan-21	Fine	13:00	37.2
14-Jan-21	Fine	10:00	37.0
14-Jan-21	Fine	11:00	34.0
14-Jan-21	Fine	13:00	27.0
20-Jan-21	Fine	10:00	35.0
20-Jan-21	Fine	11:00	30.0
20-Jan-21	Fine	12:00	31.0
26-Jan-21	Fine	10:00	30.0
26-Jan-21	Fine	11:00	33.0
26-Jan-21	Fine	13:00	30.0



Report on 1-hour TSP monitoring at NCWBR_AMS-4 - Sienna Garden

Action Level ($\mu\text{g}/\text{m}^3$) - 281.6
Limit Level ($\mu\text{g}/\text{m}^3$) - 500.0

Date	Weather Condition	Time	Mass Concentration ($\mu\text{g}/\text{m}^3$)
02-Jan-21	Fine	8:00	26.3
02-Jan-21	Fine	9:01	30.0
02-Jan-21	Fine	10:02	24.1
08-Jan-21	Fine	10:00	97.3
08-Jan-21	Fine	11:01	99.1
08-Jan-21	Fine	13:00	110.3
14-Jan-21	Fine	8:21	81.6
14-Jan-21	Fine	9:22	71.9
14-Jan-21	Fine	10:23	74.0
20-Jan-21	Fine	10:00	150.0
20-Jan-21	Fine	11:00	155.0
20-Jan-21	Fine	12:00	178.0
26-Jan-21	Fine	10:00	132.0
26-Jan-21	Fine	11:00	128.0
26-Jan-21	Fine	12:00	120.0



Report on 1-hour TSP monitoring at NCWBR_AMS-5 - Shun Chi Court Shun Fung

House

Action Level ($\mu\text{g}/\text{m}^3$) - 270.0

Limit Level ($\mu\text{g}/\text{m}^3$) - 500.0

Date	Weather Condition	Time	Mass Concentration ($\mu\text{g}/\text{m}^3$)
02-Jan-21	Fine	8:09	46.8
02-Jan-21	Fine	9:10	36.3
02-Jan-21	Fine	10:11	38.1
08-Jan-21	Fine	9:13	78.0
08-Jan-21	Fine	10:14	73.4
08-Jan-21	Fine	13:00	84.9
14-Jan-21	Fine	8:51	101.3
14-Jan-21	Fine	9:52	100.6
14-Jan-21	Fine	10:53	113.4
20-Jan-21	Fine	08:21	101.0
20-Jan-21	Fine	09:22	84.8
20-Jan-21	Fine	10:23	82.5
26-Jan-21	Fine	09:05	72.6
26-Jan-21	Fine	10:06	64.7
26-Jan-21	Fine	13:00	75.3



Report on 1-hour TSP monitoring at LTR_AMS-1 - St Edward's Catholic Primary School

Action Level ($\mu\text{g}/\text{m}^3$) - 272.1
Limit Level ($\mu\text{g}/\text{m}^3$) - 500.0

Date	Weather Condition	Time	Mass Concentration ($\mu\text{g}/\text{m}^3$)
02-Jan-21	Fine	9:39	12.2
02-Jan-21	Fine	10:40	14.1
02-Jan-21	Fine	13:00	14.1
08-Jan-21	Fine	11:00	49.0
08-Jan-21	Fine	13:00	44.0
08-Jan-21	Fine	14:00	40.0
14-Jan-21	Fine	10:19	108.4
14-Jan-21	Fine	13:00	72.0
14-Jan-21	Fine	14:01	57.4
20-Jan-21	Fine	10:00	100.0
20-Jan-21	Fine	11:00	124.0
20-Jan-21	Fine	13:00	114.0
26-Jan-21	Fine	10:00	110.0
26-Jan-21	Fine	11:00	115.0
26-Jan-21	Fine	13:00	116.0



Report on 1-hour TSP monitoring at LTR_AMS-2 - Environmental Protection
Department's Restored Landfill Site Office
Action Level ($\mu\text{g}/\text{m}^3$) - 281.1
Limit Level ($\mu\text{g}/\text{m}^3$) - 500.0

Date	Weather Condition	Time	Mass Concentration ($\mu\text{g}/\text{m}^3$)
02-Jan-21	Fine	9:18	31.5
02-Jan-21	Fine	10:19	32.6
02-Jan-21	Fine	13:00	32.2
08-Jan-21	Fine	10:51	94.8
08-Jan-21	Fine	13:00	116.1
08-Jan-21	Fine	14:01	109.1
14-Jan-21	Fine	10:34	100.0
14-Jan-21	Fine	13:00	74.5
14-Jan-21	Fine	14:01	66.2
20-Jan-21	Fine	09:28	50.5
20-Jan-21	Fine	10:29	42.7
20-Jan-21	Fine	13:00	28.7
26-Jan-21	Fine	08:43	36.0
26-Jan-21	Fine	09:44	28.6
26-Jan-21	Fine	10:45	25.2



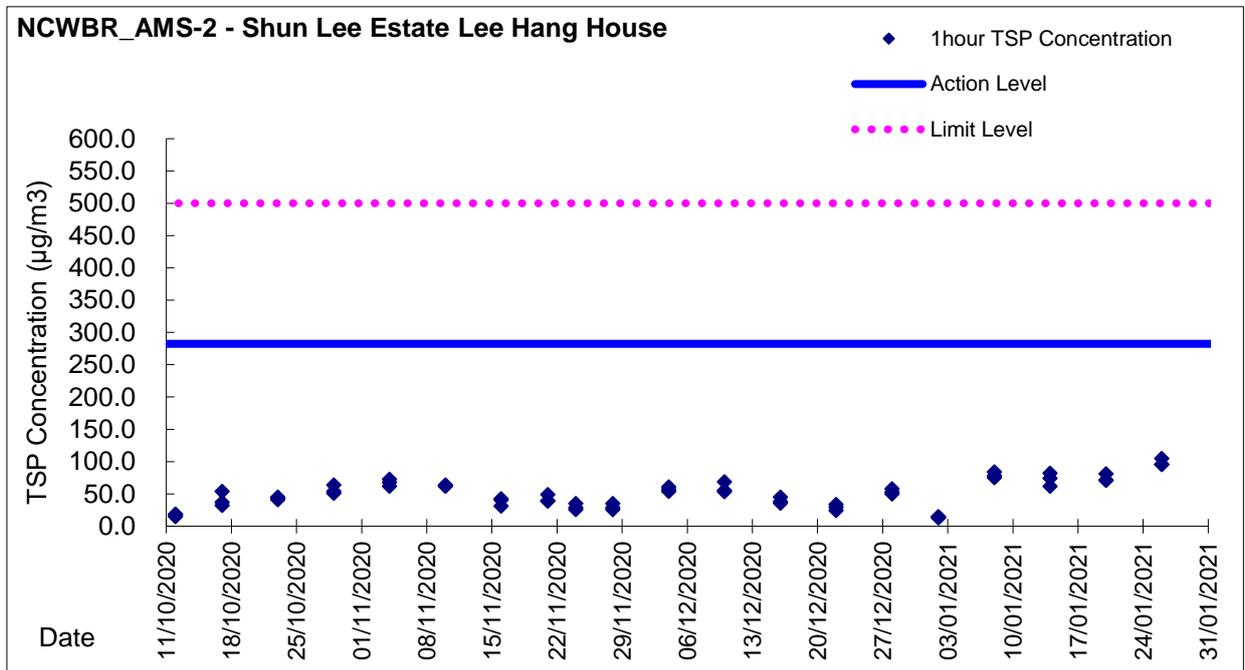
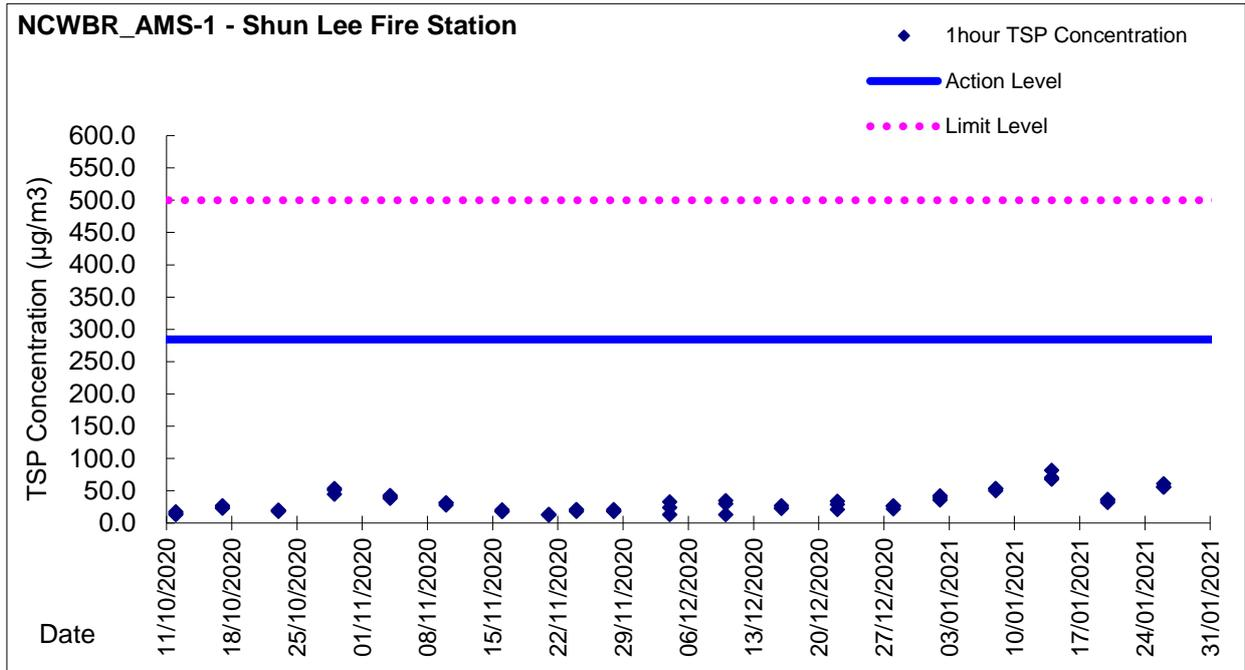
Report on 1-hour TSP monitoring at LTR_AMS-3 - Po Tat Estate Tat Kai House

Action Level ($\mu\text{g}/\text{m}^3$) - 285.1
Limit Level ($\mu\text{g}/\text{m}^3$) - 500.0

Date	Weather Condition	Time	Mass Concentration ($\mu\text{g}/\text{m}^3$)
02-Jan-21	Fine	9:41	67.9
02-Jan-21	Fine	10:42	60.1
02-Jan-21	Fine	13:00	58.2
08-Jan-21	Fine	9:36	73.4
08-Jan-21	Fine	10:37	76.3
08-Jan-21	Fine	13:00	82.4
14-Jan-21	Fine	9:51	34.7
14-Jan-21	Fine	10:52	30.1
14-Jan-21	Fine	13:00	24.3
20-Jan-21	Fine	10:00	33.0
20-Jan-21	Fine	11:00	40.0
20-Jan-21	Fine	13:00	37.0
26-Jan-21	Fine	10:00	42.0
26-Jan-21	Fine	11:00	45.0
26-Jan-21	Fine	13:00	38.0

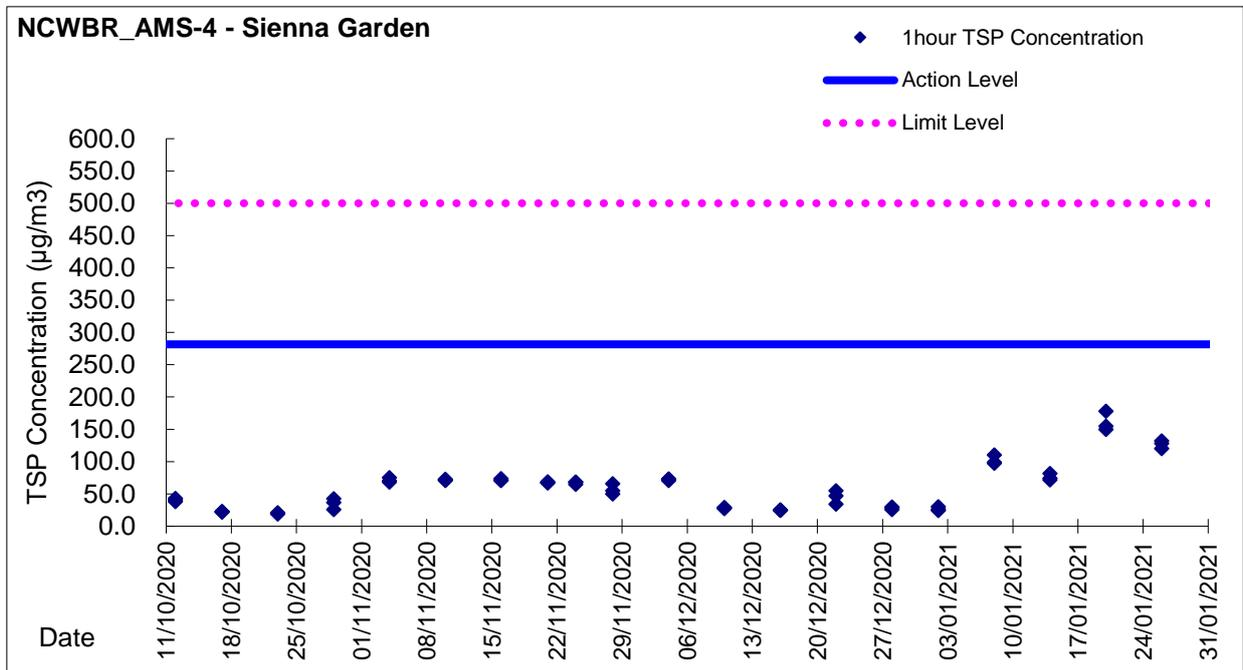
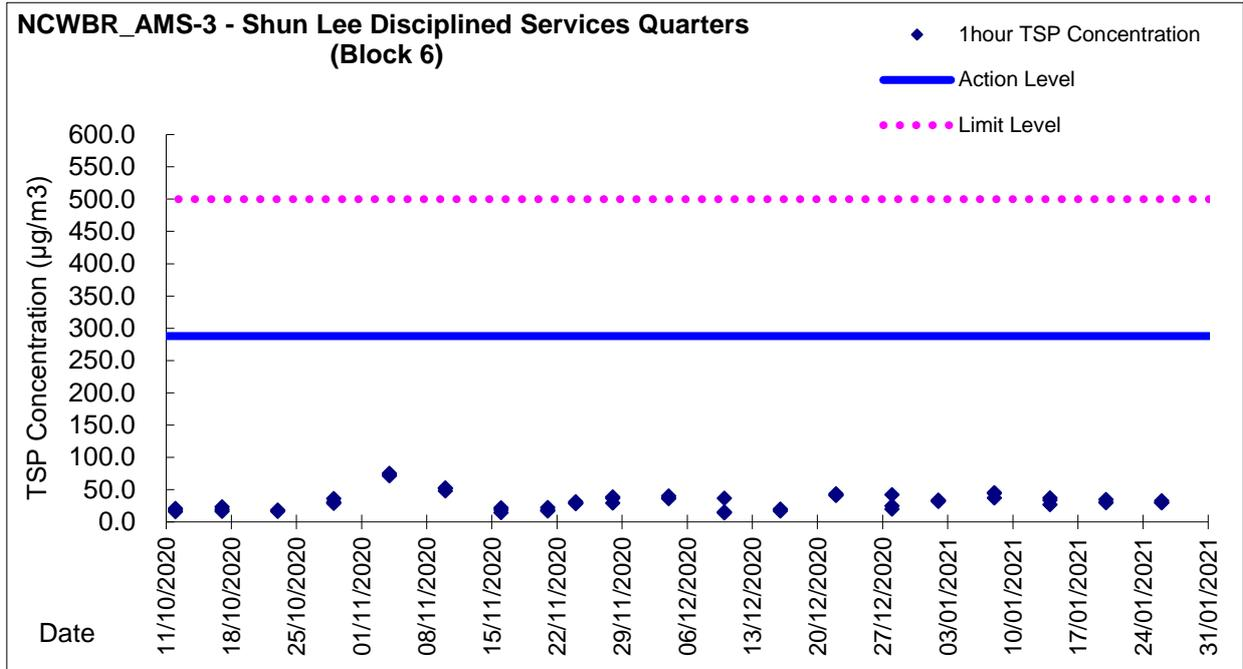


Graphic Presentation of TSP Result



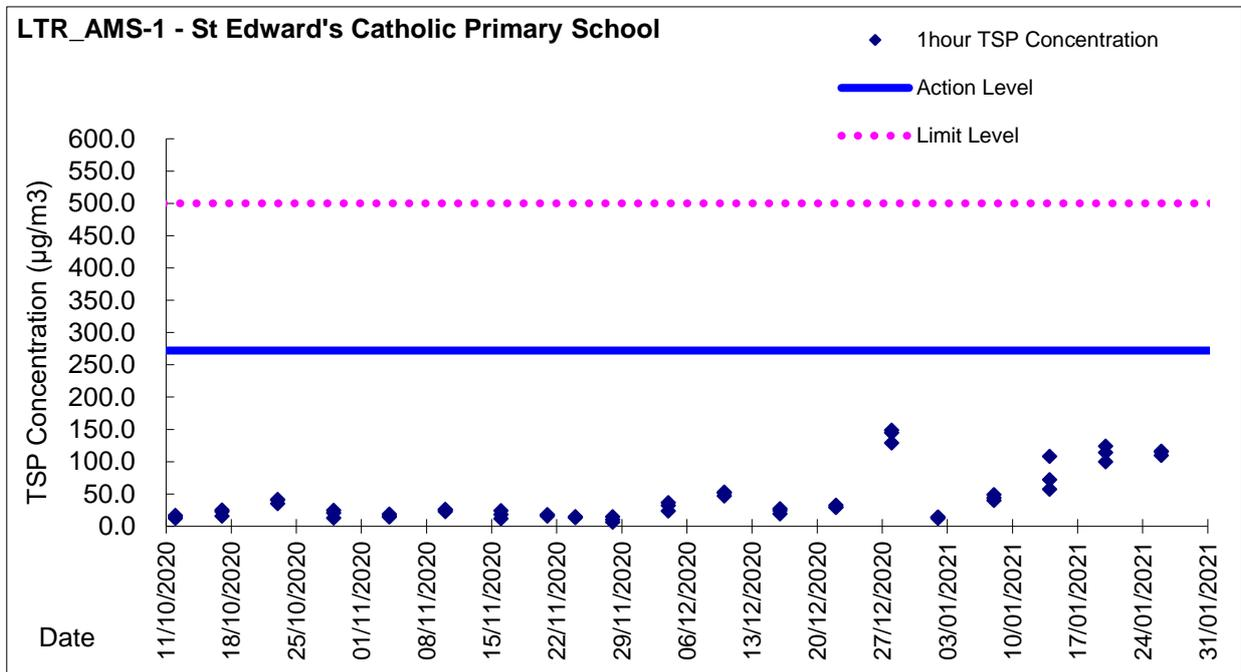
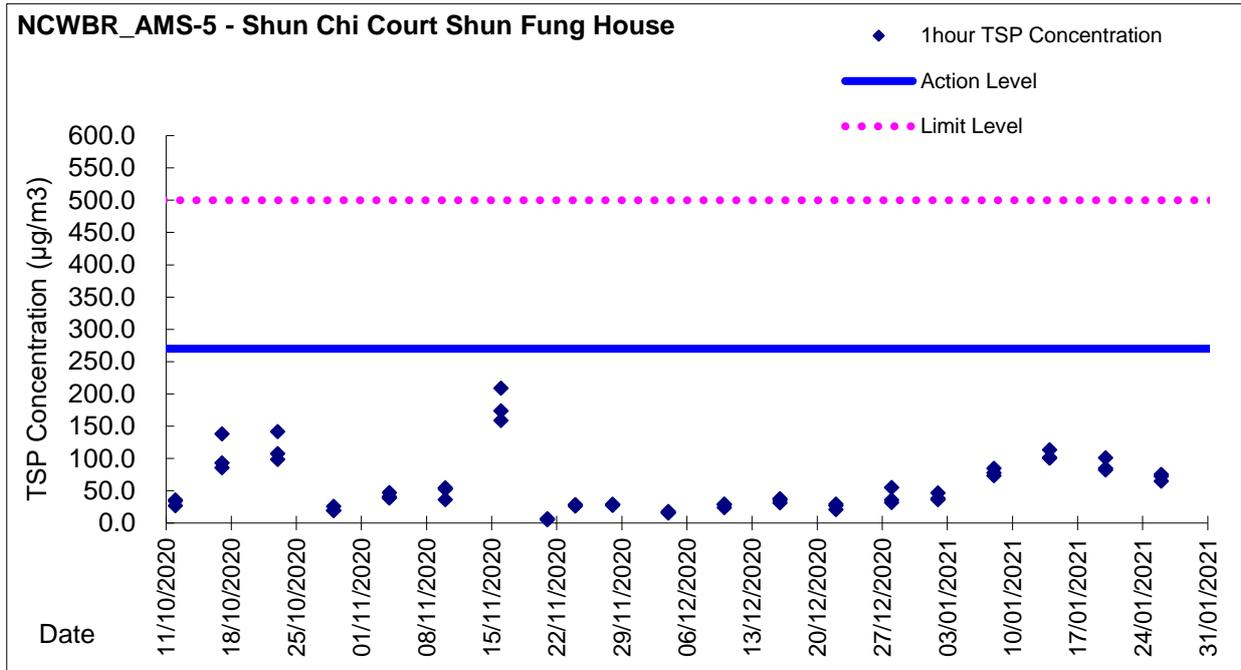


Graphic Presentation of TSP Result





Graphic Presentation of TSP Result





Graphic Presentation of TSP Result

